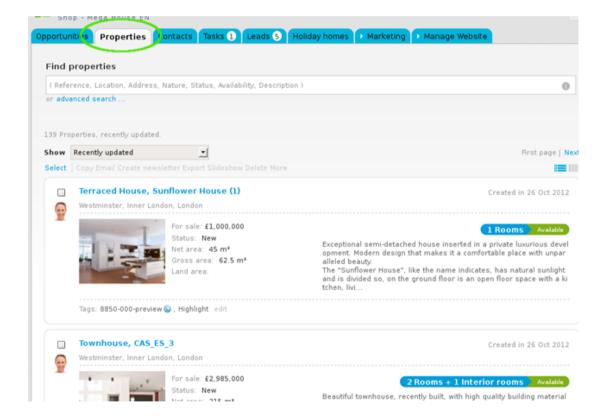
Software

How to create a Keyset

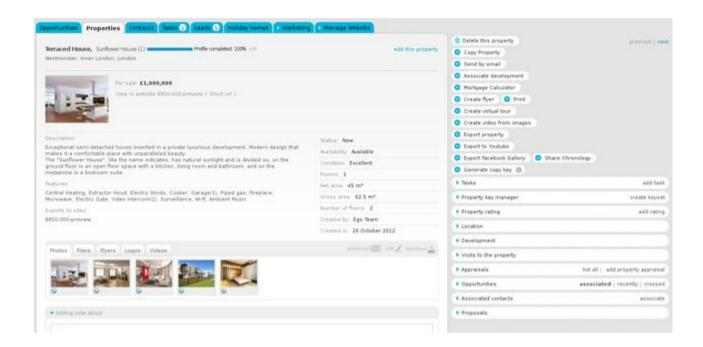
The application manager can create keysets for each property and manage them easily.

To do so, take the following steps:

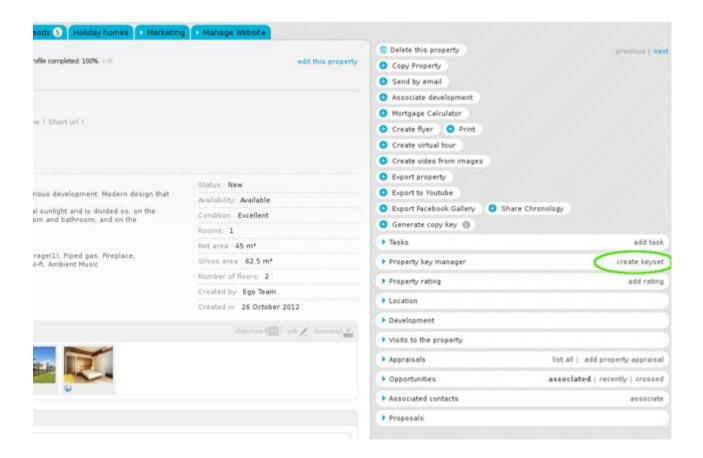
1. Click the 'Properties' tab;



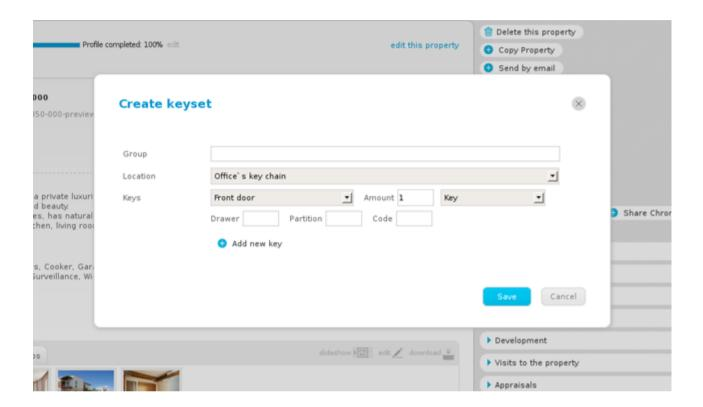
2. Access the property details page you want to create a keyset;



3. On the right sidebar, click 'Create keyset';



4. A new window will appear on your screen. Enter all the information regarding the keys. Start by giving the group of keys a name;



5. In the **'Location'** field, choose one of the following options: office keychain or office vault. If neither of these options is applicable, then create a new one by clicking **'Create new'**;

You can also manage the various locations available by clicking 'Manage'. Here you can delete the options that are no longer relevant.

Add extra field	Create
	/ 0
	I finished editing the extra fields.

Learn more at: http://academy.egorealestate.com

Questions: <u>support@egorealestate.com</u>