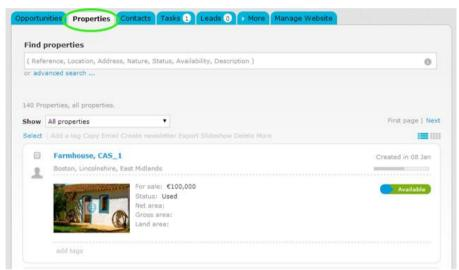
Software

How to export the address of a property

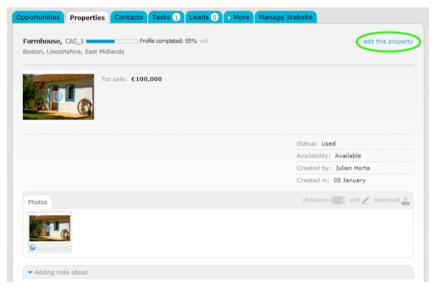
The application manager has the possibility to export the address of a property to the website and associated portals

To do so, take the following steps:

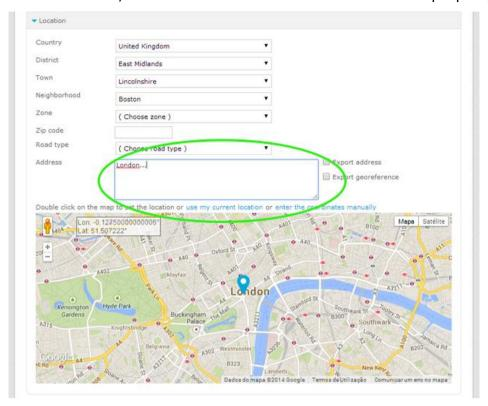
1. Click the 'Properties' tab;



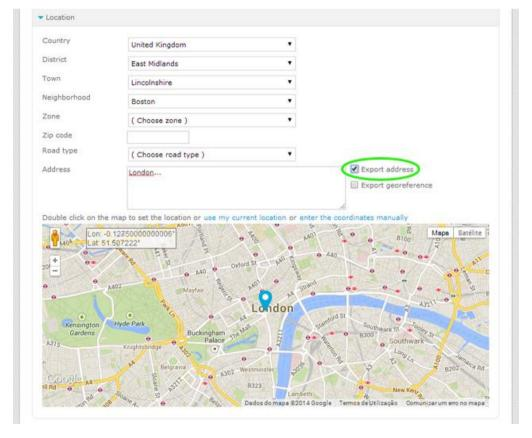
2. Click on the property that you want to export the address to acces the property details record and then click 'edit this property';



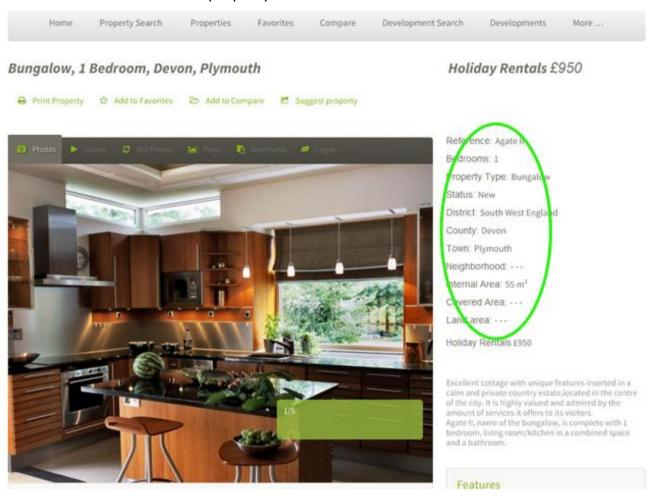
3. In the Location section, write in the text box the address of the property;



4. To export the address to the Internet, select the '**Export address**' option. If this is not your intention, then do not select this option and just click '**Save property**';



5. When you choose to export the address to the internet, it will appear on your website in the details of the property.



Learn more at: http://academy.egorealestate.com

Questions: <u>support@egorealestate.com</u>